April 12, 2022 @ 2PM Eastern

Value Stream Mapping

Adding Lean to Your Agile



Phil Gardiner SAFe Practice Lead, SPCT



Eric Obrien SPC



Bryan Vaughn SPCT Candidate



Today's Topics

- Value Stream Mapping: What and Why?
- Application of Value Streams
- Demo: Collaborative Approach to Value Stream Mapping
- Q&A



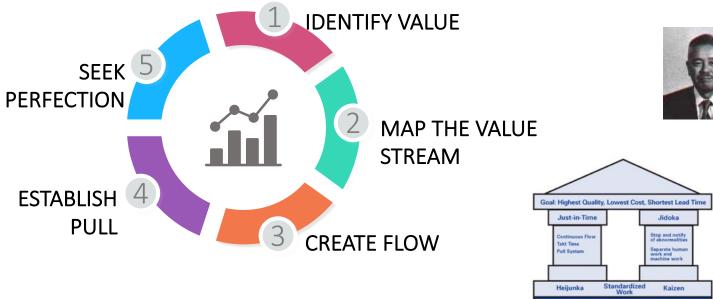


Value Stream Mapping

What and Why?


It's About Lean







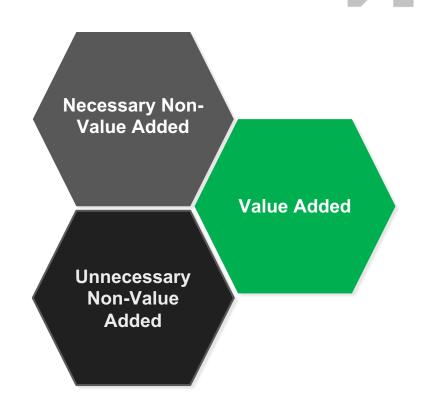
Toyota Production System "House."





What is a Value Stream?

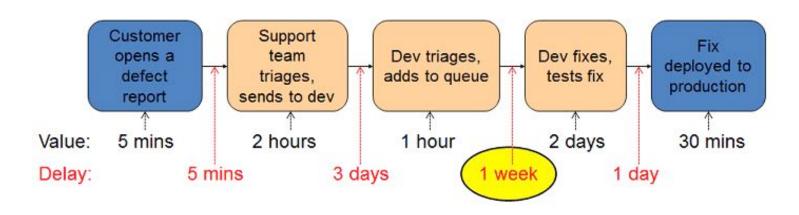
A Value Stream is the set of steps, from initial request through the customer's realization of value.





Value Stream Mapping (VSM)

"Value stream mapping is a lean manufacturing or lean enterprise technique used to document, analyze and improve the flow of information or materials required to produce a product or service for a customer." –isixsigma.com





Why Value Stream Mapping

- Visualization and Transparency
- Measuring and Optimizing Flow
- Relentless Improvement
- Alignment








Mapping Value Streams

Traditional Value Stream Mapping

Full Value Stream Mapping





PREPARE

Set the stage and plan your approach

UNDERSTAND THE CURRENT STATE

Map the steps in your current flow and measure them

DESIGN THE FUTURE STATE

Map the steps of your desired future state and identify target metrics

CREATE THE PLAN

Identify what needs to change and what you will do to get to the future state

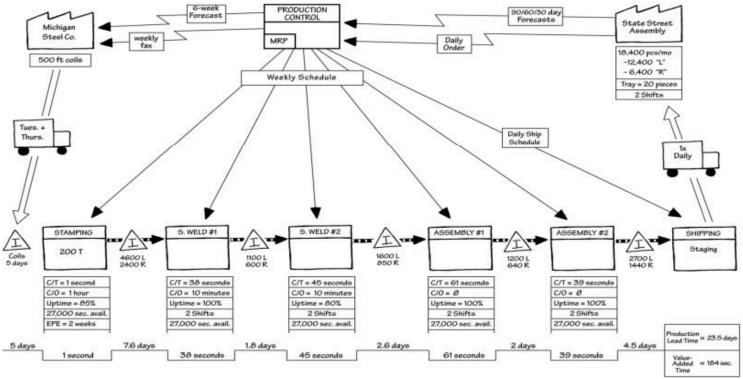
EXECUTE

Make the changes that will reduce and remove waste and validate



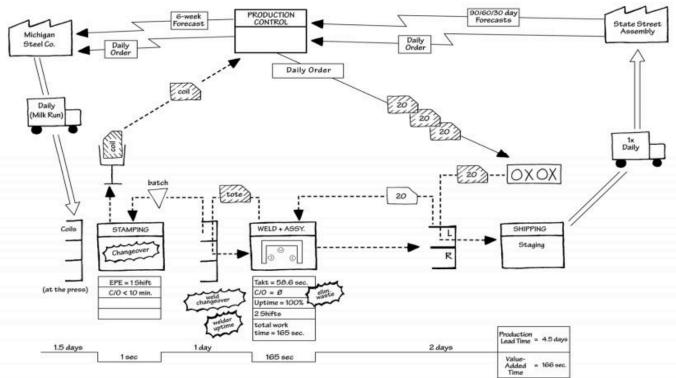
Example: VSM Current State







Example: VSM Future State







A Quick, Collaborative Approach

to Mapping Value Streams

It's Not Always Development...

7

Imagine...

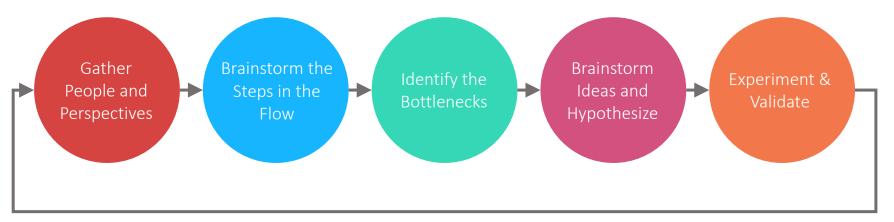
An organization providing development services to multiple business units wanted to accelerate value delivery and rebuild their reputation.







While detailed metrics are critical to proper Value Stream Mapping, there can be value in leveraging a quick, collaborative approach.



Repeat



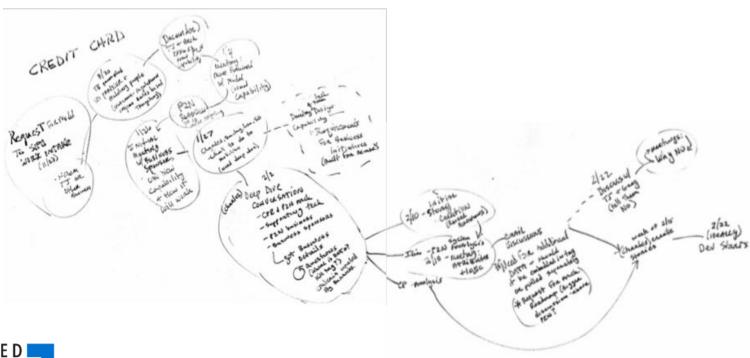






Understand the Bottlenecks








Brainstorm and Hypothesize

We believe that understanding and measuring the steps required to get a request through the intake process will accelerate value delivery.





We'll know we've succeeded when we see a reduction in the total lead time from funnel to backlog.





Transformation Results	Sept 2014- Feb 2016	Mar 2016- Aug 2017	% Change
Number of XXX Requests Completed	15	76	507%
Number of New XXX Requests Completed	20	92	460%
Average Delivery Time	3-6 months	2-14 days	1304% - 4563%

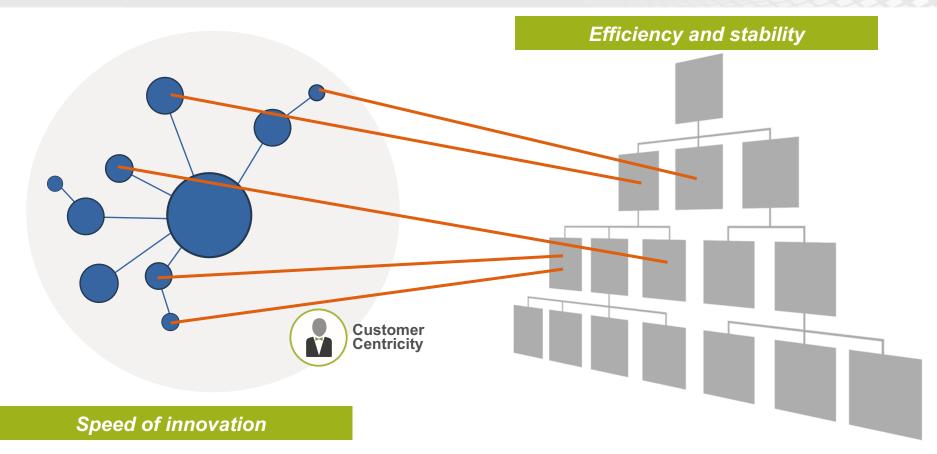




Organizing around Value

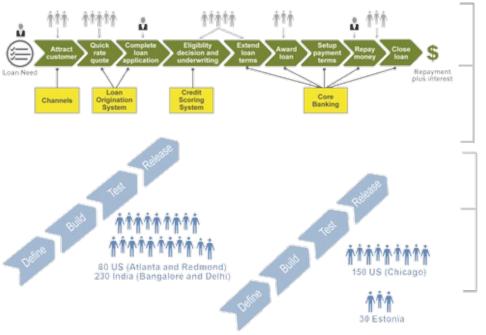
Value Streams in SAFe

We need a dual operating system for Business Agility



Value Stream Identification in SAFe





Operational Value Streams

Contains the steps and the people who deliver end-user value using the business solutions created by the development value streams

Development Value Streams

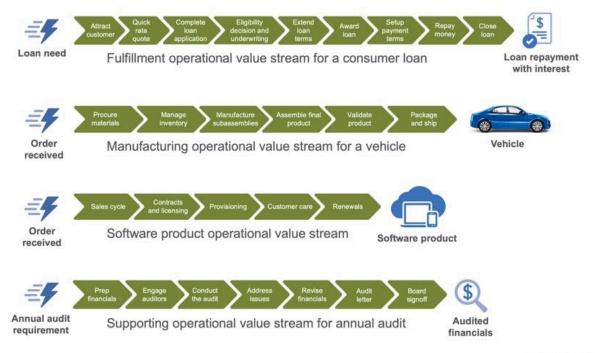
Contains the steps and the people who develop the business solutions used by operational value streams

© Scaled Agile, Inc.



Example: SAFe Operational Value Streams







© Scaled Agile, Inc.

am

Example: Consumer Loan Operational Value Stream





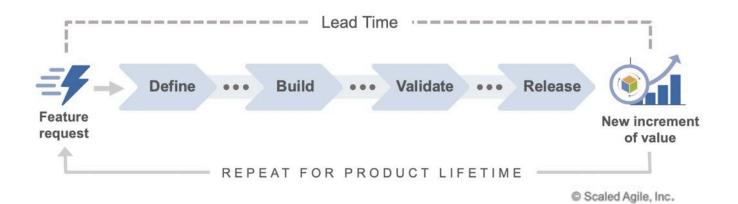
C Scaled Agile, Inc.

Development Value Streams

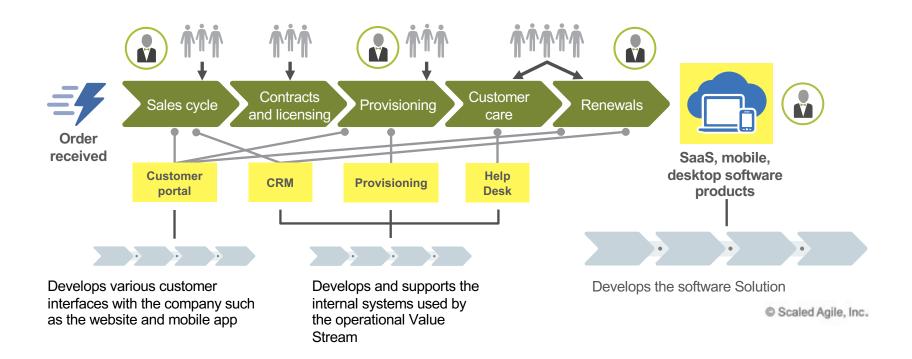
The aim of development is in fact the creation of profitable operational value streams.

—Allen C. Ward

- Includes activities from recognizing an opportunity through release and validation
- Contains the steps, the flow of information and material, and the people who develop the Solutions used by the Operational Value Streams



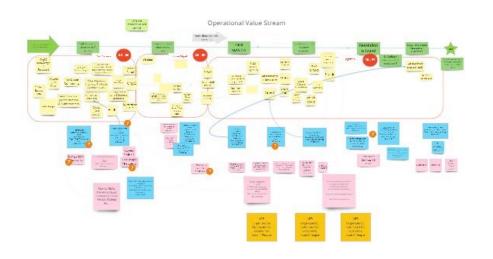
Example: Software product Development Value Stream pattern



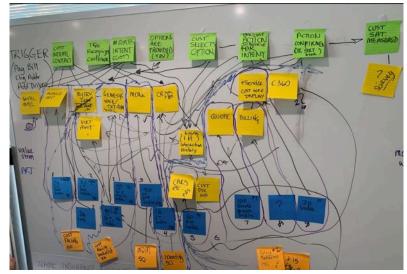
Examples from the Field

7

Remote

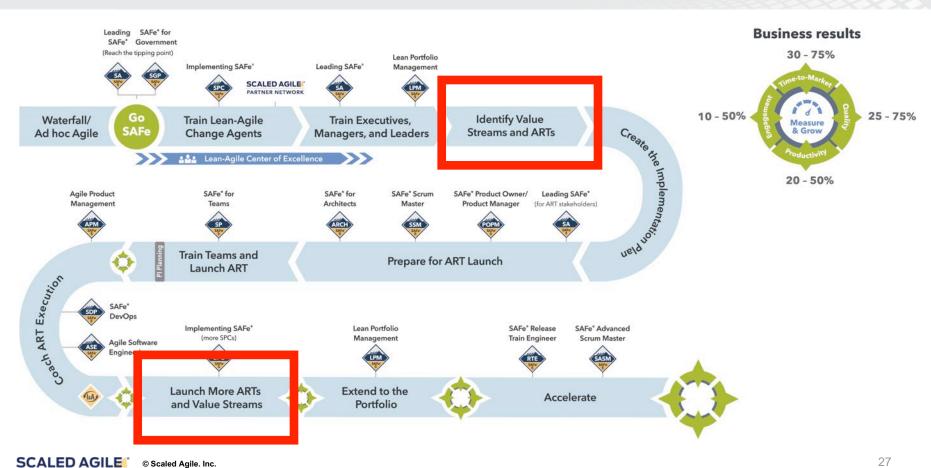


In-person





SAFe® Implementation Roadmap





Optimizing Value Streams

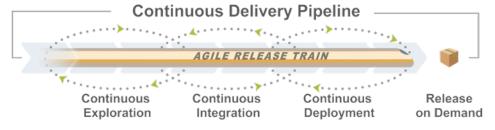
CALMR DevOps & Mapping Your Pipeline

DevOps and Release on Demand

- DevOps provides the culture, automation, Leanflow, measurement, and recovery (CALMR) approach that enables continuous delivery and release on demand
- Agile Release Trains (ARTs) are teams of agile teams that are organized to release value on demand via a continuous delivery pipeline



© Scaled Agile, Inc.

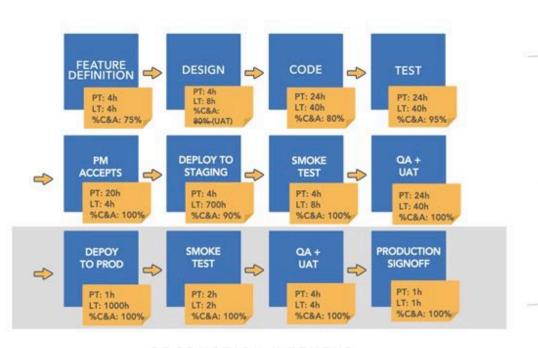




© Scaled Agile, Inc

Example: Mapping the Continuous Delivery Pipeline





Total Process Time (time spent on value added activities) = 98 hours

Total Lead Time (time from feature definition to use in production) = 1,887 hours

Activity Ratio (process time/lead time) = 5%

Aggregate % complete and accurate = 36%

PRODUCTION WEEKEND





Embrace Transparency

"Everything is in progress, so there are no issues"

"Look at our big visual information radiator"

"We don't need the standup because everything is inprogress" "I'm not sure what to do as a scrum master there are no impediments" "What are you doing today? The same thing I was doing yesterday"



Kanban: It's about Flow

Where are the bottlenecks?

 Where is a queue forming (aka a line) so that we can swarm and adjust WIP?

Lead time and process time









Does Your Kanban Board Look Like this?



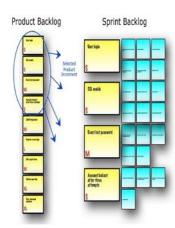


Use Enablers

- Types of Enablers
 - Exploration
 - Architecture
 - Infrastructure
 - Compliance
- Capacity Allocation
- Put into the Backlog









The Way To DevOps



Create New Habits

Change Beliefs

Change Culture



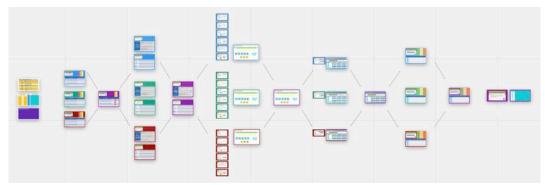


Demo: Value Stream Mapping

A Design Thinking approach to SAFe Value Stream Identification













Thank You





Phil Gardiner
Executive Consultant &
SAFe Practice Lead, SPCT

phil@appliedframeworks.com https://www.linkedin.com/in/philgardiner/ Twitter: @philgardiner



Eric OBrien
Sr. Consultant
SPC

eobrien@appliedframeworks.com

https://www.linkedin.com/in/eric-obrien-987a565/





Bryan Vaughn
Consultant
SPCT Candidate

bvaughn@appliedframeworks.com https://www.linkedin.com/in/bryankvaughn/



Q&A

What about Bob?





Bob Ternes Sales Director

(877) 505-3684 bob@appliedframeworks.com https://www.linkedin.com/in/bternes/



Continue your learning journey





Implementing SAFe 5.1 | Dallas (remote)

April 25, 2022 - April 28, 2022 @ 8:00am - 5:00 pm Central



Lean Portfolio Management (5.1) | Dallas (remote)

April 19, 2022 - April 20, 2022 @ 8:00am - 5:00 pm Central May 17, 2022 - May 18, 2022 @ 8:00am - 5:00 pm Eastern



SAFe Release Train Engineer 5.1 (remote)

May 10, 2022 - May 12, 2022 @ 8:00am - 5:00 pm Central



SAFe for Architects 5.1 (remote)

May 17, 2022 - May 19, 2022 @ 8:00am - 5:00 pm Central



Engage us to accelerate your journey!





Appendix

Recommended Reading

